### VIDYA PRATISHTHAN'S

## INDAPUR ENGLISH MEDIUM SCHOOL INDAPUR

# Annual Year Plan 2022-23

#### Std - II

				No				
Sr.		Month			Topic name and Objective	Methodology with Arts, Integration	Experiential Learning	21st Century Skill
					i)To enable them to know the use the helping verbs in a	flash cards with picture	Students use have and has in their own sentenses.	Problem Solving,Creative Thinking
	1	April	21		different naming words. ii)To	Inductive Method , Virtual teaching <b>Art Integration-</b> Flash cards of naming picture	Compile a small picture book with different places in India and its importance .	Creative thinking, Concern for others, Respect

			1)Grammar - Gender i)To introduce student with male and female genders ii)To help student to identify correct feminine gender for given masculine gender.To provide sound knowledge of the grammar.	Inductive Method, Virtual teaching Video Explanation Art Integration- Pictures of different animals .	Students make anima mask for play.	Problem Solving,Creative Thinking
			Lesson-Goby`sNoisy Best Friend 1)To introduce them with the new world of imagination. 2)Understands the theme of the leson-importance of wisdom, knowledge and present time.	Virtual teaching,Video Expalnation,Pdf, Worksheets <b>Art</b> <b>Integration</b> -Draw a fish of your own imagination give name.		Problem Solving,Creative Thinking
			Poem My Dog Toby -1)To enjoy the appreciate the understand the theme of the lesson- importance and beauty of nature .Sequence events Enchance vocabulary complete the exercises at the end of the poem2)List the names of animals and their young ones.	Virtual teaching,video Explanation,Pdf, worksheet, <b>Art</b> <b>Integration</b> -Drawing picture of chickens.	Express an opinion about their pets, students play with their pets.	Communication,Problem solving
2	June	16	Grammar -Sentence 1) To enable the students to know the define of a sentence. 2) To provide sound knowledge of the grammar.3) Use new word and language items in proper context.	Inductive Method, Virtual teaching Art integration-words Flash card	Students write short notes on given topic.	Communication, Problem solving

			To help them to develop their observation skill. To enable them to make a small	Virtual teaching,Video explanation,Pdf Worksheet Art Integration- Pictures of different public festivals.	Narrating a story from pictures	Comparison,Problem solving
			Grammar-Words replacing naming words(pronouns)  1) To help them to know the different pronoun.  2) To help them to use the different pronoun proparly.3) Use nouns, pronouns, adjectives and prepositions in speech and writing. To provide sound knowledge of the grammar.	Inductive Method,Video Explanation Art Integration- comic strip	information about	Comparison,Problem solving
			Grammar-Is,Am,Are i)To enable the students to know the use of helping verbs in a sentences.To provide sound knowledge of the grammar.		Students make simple sententes by using am ,is are	Problem Solving,Creative Thinking
3	Jully	26	Lesson-The Tomato plant 1) To help them to understand the importance of tree. 2) To understand values such as honesty, compassion and diligence.	Virtual teaching ,Pdf, Worksheets <b>Art</b>	tells the importance of trees.	Problem Solving,Creative Thinking

Writing SkillAn Invitation i) To help them to know how to make an invitation card in a creative way ii) To enable them to make an invitation card on their own.use new words and language items in proper context	VideoExplanation, Demonstration, Art Integration-Make birthday invitation card by using waste materials(e.g.pencil waste,dry leaf)	Students invite their friend and relatives for birthday party.	Creative thinking, Concern for others, Respect
Poem – The Little plant  1) To enable them to recite a poem in proper rhythm and action  2) Sequence events enchance vocabulary complete the exercises at the end of the poem	Integration-Drawing picture of garden .	Express an opinion about the their garden, Students give water to the plant.	
Poem -What are Grandma for 1)To know more about Grandpa ii)Recite the poem with proper intonation and correct pronunciation.	Recitation, questioning, peer assessment story.  Art Integration-Draw the picture of your family.	Share your incident or experience which you spend with your family	
Grammar-Who does belongs to? (Apostrophes) i)To help the student to develop their linguistic skill. 2)Differentate between common punctuation marks.	virtual teaching	Students write short notes on given topic.	Problem Solving,Creative Thinking

4	Aug	23	Lesson -Granny`s Jumbo.1) To help them to read the story and connect it with their lives. 2) Students will be able to Understand the theme of the lesson-importance of showing compassion towards animals sequence events.	Virtual teaching,video Explanation,Pdf, worksheet, <b>Art</b> <b>Integration</b> -Drawing picture of small baby aniamals like kittens, puppies	Express an opinion about the pet animals.	Critical Thinking and Problem Solving
			Writting skill-Paragraph Writing 1) To help them devlope their observation skill. 2) To help the student to devlope their listening and writing skill3). Use new words and language items in proper context. 4) write paragraph on a given topic.	Writing Art Integration-Flash cards of story . Experiential Learning- Collect pictures and make story.	Collect pictures and make story.	Problem solving
			i)Understand the theme of the lesson importance of quriosity. Sequence events enchance vocabulary complete the exercises at the end of the story Incalculate the value of dedication.  Ii)To help them to read the story and connect it with their lives.	video Explanation, Discussion ,Pdf, worksheet Art Integration- Pictures of shopping mall. ,collect the picture of food items.	shopping mall., students visit market place with their	Problem Solving,Creative Thinking

5	Sep	26	Writing SkillAn Invitation i) To help them to know how to make an invitation card in a creative way ii) To enable them to make an invitation card on their own.use new words and language items in proper context	by using waste materials(e.g.pencil		Creative thinking, Concern for others, Respect
3	ООР	20	Grammar-Is,Am,Are i) To enable the students to know the use of helping verbs in a sentences.To provide sound knowledge of the grammar.	Inductive Method, Explanation Flash cards with picture.	Students make simple sententes by using am ,is are	Problem Solving, Creative Thinking
			poem- Holiday i) To identify and compare places and events from the stay with familiar places and events. ii) Undersctand the theme of the lesson-importance of wisdom, knowledge and present time. Sequence events Enchance vocabulary complete the exercises at the story incalculate the value of dedication.	Worksheets Art Integration-Pictures of different festivals.	Express an opinion about Christmas festival	Problem Solving,Creative Thinking
			Grammar. <b>Doing words</b> (verb) 1) To provide sound knowledge of the grammar. ii) To help them to use different action words to from sentences.	Virtual Teaching , Inductive Method <b>Art Inetegration-</b> Flash Cards on verb.	Students .play games with different actions	Communication,Problem solving

			Lesson- Angry Aku  1) To enable them to understand how the animals live freely in surrounding.  2) Understand the theme of the lesson importance of quriosity. Sequence events enchance vocabulary complete the exercises at the end of the story Incalculate the value of dedication.	Video Explanation, Discussion ,Pdf, worksheet Art Integration- Comic strips.	Role play on any one events of the story	Problem Solving,Creative Thinking
6	Oct	15	Grammar-What I am doing now Simple Past Tense) 1) To enable the student to know the use of tense.  2) To help them to know the different kinds of tense .3) Use nouns, pronouns, Verbs, adjectives and prepositions in speech and writing. To provide sound knowledge of the grammar.		Recognises singulars and plurals	Problem Solving, Creative Thinking
			Poem- On Time i) To aquient them with the world of imagination.ii) To enable students to understand concepts and basic terms in the poem.	Video Explanation, Recitation <b>Art Integration</b> - Draw othe picture of clock.	Students make their own home work timetable.	Problem Solving,Creative Thinking

			Writing Skill (Dialuog Writing)  1) To improve writing skills.2)us new words and language items in proper context.3)use polite and appropriate expressions while speaking.4)Demonstrate phonemic awareness through activities focusing on different sounds, shapes, weight etc emerging from the words in stories	Virtual teaching, Video e Expalnation, Pdf	Students give speech on family.	Creative thinking, Concern for others, Respect
7	Nov	25	Lesson-The Brave Sister  1) To understand the comic story with help of picture strips.  Ii) Understand the theme of the lesson importance of quriosity. Sequence events enchance vocabulary complete the exercises at the end of the story Incalculate the value of dedication.	worksheet Art Integration- Comic strips.	Role play on any one events of the story.	Sensitivity towards animalsand birds , Helpfulness
			Grammar-One and many i) To help student to know how one word changes when it tells about more than one thing ii) to make student able to make correct plural form of the given naming word	Inductive Method, Virtual teaching <b>Art Integartion</b> -Flash cards on one ane many	Students count things	Creative thinking, Concern for others, Respect

			Video Explanation, Recitation Art Integration- Collect the pictures of insects.	Write information about butterfly.	Communication,Problem solving
		<b>Boy</b> -1) To take practice of reading.2)Understand the theme	Reading ,Discussion, Explanation Art Integration-Draw the picture of park.	share a funny incidance which happened in park with your friends.	Creative thinking, Concern for others, Respect
		Grammar- <b>Describing words</b> 1) To identify describing words in sentences. 2)Use correct describing words for given nouns.3)Use nouns, pronouns, adjectives and prepositions in speech and writing.	Inductive Metheod, Virtual teaching, video Explanation Flash cards- Describing words	Students share their experiences about their favourite dish.	Creative thinking, Concern for others, Respect

8	Dec	21	Writting skill (concept of seqeunce)  1) To enable them to find out new words and their meanings.  2) To help them to read the story and comrehant it.3) Use new words and language items in proper context.4) write paragraph on a given	Integration-Flash cards of story .	make story.	Communication,Problem solving
			Good Manners (poem)  1) To enjoy the appreciate the understand the theme of the lesson- importance and beauty of nature .Sequence events Enchance vocabulary complete the exercises at the end of the poem.	Virtual teaching, Recitation ,questioning, <b>Art Integration-</b> Make chart on good habits	teacher in the morning	Creative thinking, Concern for others, Respect
			LessonThe Great Big Turnip-1) To take practice of reading.2)Understand the theme of the lesson-importance of showing love towords games sequence events enchance vocabulary complete the exercises at the end of the story.	Reading ,Explanation, Discussion Art Integration-Draw the picture your favourite wild animal and colour it.		Creative thinking, Concern for others, Respect
			Writing Skills-paragraph Writing- 1) Students will be able to write a short paragaph about given topic.2) To improve writing skill. 3) use new words and language items in proper context.4) write paragraph on a given topic.		Collect pictures and make story.	Writing skill

9	Jan	26	Grammar-A,An and The i)To make the students enable to use proper article before given naming words 2) To provide sound knowledge of the grammar.	Inductive Method, Virtual teaching <b>Art Integartion</b> -Flash cards of vowels and consonants.	Students read simple sentences.	Problem Solving,Creative Thinking
			Grammar-Words replacing naming words(pronouns)  1) To help them to know the different pronoun.  2) To help them to use the different pronoun proparly.3) Use nouns, pronouns, adjectives and prepositions in speech and writing. To provide sound knowledge of the grammar.	Inductive Method,Video Explanation Art Integration- comic strip	writing a story from a comic strory.	Comparison,Problem solving
			Writting skill -Picture description i) To help them to devlope their observation skill. ii) To enable them to make a small story by using the words given in picture.3) use new words and language items in proper context.4) write paragraph on a given topic.	Writing Art Integration-Flash cards of story .	Collect pictures and make story.	Creative thinking, Concern for others, Respect
			Poem- You will win at last i)To aquient them with the world of imagination.ii)To enable students to understand concepts and basic terms in the poem.	Art Integration- collect	what they want to	Problem Solving,Creative Thinking

10	Feb	23	Ly words ( Adverb) i) To help them to make adverb by using ly.ii) To provide sound knowledge of the grammar.3) Us nouns, pronouns, adjectives and prepositions in speech and writing.		Students talks about things which they have done.	Communication,Problem solving
			Grammar-In,On,Under, Near(position words) i)To provide sound knowledge o the grammar. 2) To enable students to use it is a sentences.3)Use nouns, pronouns, adjectives and prepositions in speech and writing.		Students play games by using up -down,in- on	Problem Solving,Creative Thinking
			Witing Skill-Letter writing i) To introduce them with the types of letters. ii) To improve writing skill. 3) use new words and language items in proper context.4) write a letter on a given topic.	Virtual teaching, Art Integration -Make envolope .	to friend and relatives	
11	March				ANNUA	L EXAM

#### Smart Goal

In the academic year 2022-23 Grade 2nd students will gain the knowledge to read simple words with the help of letters by doing the given topic in English in next 6 months by organising activities related to writing.

### **Subject Teacher**

Mr. Satarkar C. N. Mr. Shinde K. S.




### Sub-English

#### Learning outcomes

Students use has,have and had correctly in a sentence Understands the concepts of Have ,Has.Uses a variety of nouns, pronouns, adjectives and prepositions in context as compared to previous class, in order to demonstrate oral and written skills in speaking/writing meaningful short sentences in English.

Understand concept of special and common names. Uses adjectives /prepositions /sight words, to compose and write simple, short sentences with space between words, in order to demonstrate understanding of their appropriate application to language.

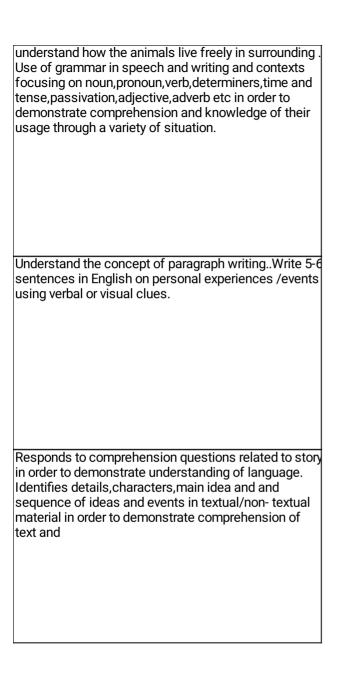
Students write correct gender form of the given noun. Uses a variety of nouns, pronouns, adjectives and prepositions in context as compared to previous class, in order to demonstrate oral and written skills in speaking/writi ng meaningful short sentences in English. Understands deeply the characters and their relationship to others. Critically analyzes the relationship between humans and animals. Tells about the animals their young ones and places Use the rules of grammar in speech they live in. and writing and contexts focusing on noun, pronoun, verb, determiners, time and tense, passivation, adjective, adverb etc in order to demonstrate comprehension and knowledge of their usage through a variety of situation Understand how to make sentences. Use of grammar in speech and writing and contexts focusing on noun, pronoun, verb, determiners, time and tense, passivation, adjective, adverb etc in order to demonstrate comprehension and knowledge of their usage through a variety of situation.

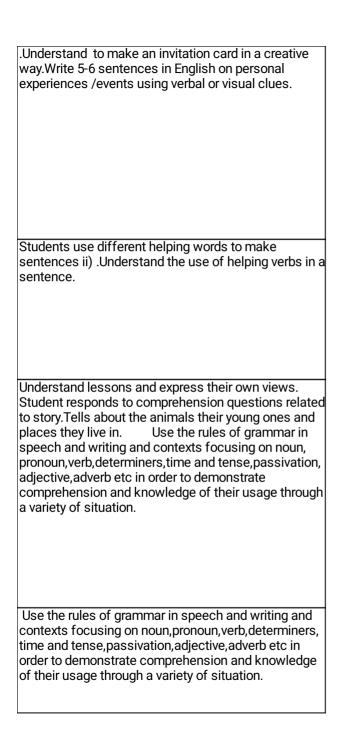


Observe picture and write few lines about it.Write 5-6 sentences in English on personal experiences /events using verbal or visual clues.Writes formal and informal letters.
Students use proper pronoun for the given naming words. Use pronouns in a sentences. Use of grammar in speech and writing and contexts focusing on noun, pronoun, verb, determiners, time and tense, passivation, adjective, adverbetc in order to demonstrate comprehension and knowledge of their usage through a variety of situation.
Students use different helping words to make sentences ii) .Understand the use of helping verbs in a sentence.
Learn about the words get from trees. Reads a variety of texts for pleasure e.g. adventure stories and sentence fiction, fairy tales, biography, autobiography, travelogueete in order to demonstrate extensive reading skills.



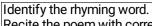
Understand to make an invitation card in a creative way.Write 5-6 sentences in English on personal experiences /events using verbal or visual clues.
Identify the rhyming word.
Recite the poem with correct intonation and tress. Sings songs or rhymes wth action,in order to show understanding of new words by associating words with relevent action
1.Identify the rhyming word,2.Recite the poem with correct intonation and tressSings songs or rhymes wth action,in order to show understanding of new words by associating words with relevent action
Understand the concept of the sequencing.Improve writing skill.





Understand the concept of homophones and word pairs. Identifies characters and sequence of events a story demonstrating listening and analytical skills	s in
Understand the concept of apostrophes.	
Use of grammar in speech and writing and context focusing on noun, pronoun, verb, determiners, time a tense, passivation, adjective, adverbetc in order to demonstrate comprehension and knowledge of the usage through a variety of situation.	ınd
Identify the rhyming word. Recite the poem with correct intonation and tress.	
,	

Understands how to Read aloud short text /scripts on the walls with pronunciation and pause. Use of grammar in speech and writing and contexts focusing on noun, pronoun, verb, determiners, time and tense, passivation, adjective, adverb etc in order to demonstrate comprehension and knowledge of their usage through a variety of situation Student responds to comprehension questions related to story. Identifies characters and sequence of events in a story demonstrating listening and analytical skills. Tells about the animals their young ones and places Use the rules of grammar in speech they live in. and writing and contexts focusing on noun, pronoun, verb, determiners, time and tense, passivation, adjective, adverb etc in order to demonstrate comprehension and knowledge of their usage through a variety of situation Students change singular to plural of the given naming words. Understands the concepts of one and many.



Recite the poem with correct intonation and tress. Sings songs or rhymes wth action, in order to show understanding of new words by associating words with relevent action.

Responds to comprehension questions related to story in order to demonstrate understanding of language. Tells about the animals their young ones and places they live in. Use the rules of grammar in speech and writing and contexts focusing on noun,pronoun, verb, determiners, time and tense, passivation, adjective, adverb etc in order to demonstrate comprehension and knowledge of their usage through a variety of situation

#### Uses adjectives

/prepositions /sight words, to compose and write simple, short sentences with space between words, in order to demonstrate understanding of their appropriate application to language.

Understand the concept of the sequencing.Improve writing skill.
Recite the poem with correct intonation and tress. Identifies the poetic devicesRecite the poem with correct intonation and tressSings songs or rhymes wth action,in order to show understanding of new words by associating words with relevent action
Responds to comprehension questions related to story in order to demonstrate understanding of language. Tells about the animals their young ones and places they live in. Use the rules of grammar in speech and writing and contexts focusing on noun,pronoun, verb,determiners,time and tense,passivation,adjective, adverb etc in order to demonstrate comprehension and knowledge of their usage through a variety of situation
Students writes shorts paragraph using simlpe sentences. Identifies characters and sequence of events in a story demonstrating listening and analytical skills.

Understands use of articles correctly in a sentences. Understands the concept of Articals. Uses a variety of nouns, pronouns, adjectives and prepositions in context as compared to previous class, in order to demonstrate oral and written skills in speaking/writing meaningful short sentences in English. Students use proper pronoun for the given naming words. Use pronouns in a sentences. Use of grammar in speech and writing and contexts focusing on noun, pronoun, verb, determiners, time and tense, passivation, adjective, adverb etc in order to demonstrate comprehension and knowledge of their usage through a variety of situation. Understand the concept of picture discription. Improves wtiting skill. Write 5-6 sentences in English on personal experiences /events using verbal or visual clues. Identify the rhyming word. Recite the poem with correct intonation and tress.



. Understand adjectives in a sentence.
Understands the Concept of ly words. Uses adjectives/
preposition/ to compose and write simple, shorts
sentences with space between words in order to
demonstrate understanding of their appropriate
application language.

Understand the concept of various preposition. Uses pronouns related to gender like 'his / her /, 'he /she', 'it' and other pronouns like 'this /that', 'here /there' 'these /those' etc. in order to their show understanding of their appropriate use in sentence.

.Write messages ,letter, formal with a sence of audience.

Writes formal and informal letters. Uses a variety of nouns, pronouns,

adjectives and prepositions in context as compared to previous class, in order to

demonstrate oral and written skills in speaking/writing meaningful short sentences in English.

different activities & The students write creatively on

Principal



## Vidya Pratishthan's Indapur English Medium School, Indapur Annual Plan 2021-22 Std. 2

अ•न •	महीना	काम के दिन	कालांश	घटक और उददेश	अध्यापन पध्दित कला और खेल एकीकरण के साथ तथा अनुभवादमक और समावेशी शिक्षा के साथ	21 वी सदी के कौशाल	सीखने के प्रतिफल
1	अप्रैल	21	12	1. संवेच उददेश्य- प्रकृति प्रेम, प्रसन्नता जैसे जीवन मूल्यों का विकास करना  छात्रों की कल्पना शक्ति का विकास करना	गीतगायन, स्पष्टीकरण पद्धितसुबह के समय का सुंदरसा चित्र बनाकर उसमें मनपसंद रंग भरिए और अपने चित्र को नाम दीजिए किथनाटमक, स्पष्टीकरण पद्धितआप अगर मेला घूमने गए हो तो वे अनुभव कक्षा में सुनाना	परस्पारिक सहसंबंध, पर्यावरण संरक्षण तथा संवर्धन	सामुहिक साभिनय गीतगायन करते हैं प्रकृति का महत्त्व समझते हैं तथा चित्र के द्वारा अपनी बात अभिव्यक्त करते हैं छात्र वर्णी का तथा स्वरों की मात्राओं का सही तरीके से उपयोग करते हैं
				2. नीलम परी उददेश- छात्रों को आज्ञापालन कामहट्टव समझाना तथा कल्पना शक्वि का विकास करना	बच्चे चिंतन करके व्यक्ति विषेश की उपयोगिता समझेंगे और परिवर्तित स्थिति पर अपनी प्रतिक्रिया देंगे	गहन तथा विचारादमक स्रोच	बच्चे आज्ञाकारी बन गए है  अपने अनुभवों को अभिव्यक्त करते है
				•निबंध लेखन छात्रों को निबंध लेखन परिचित कराना	खेलों के चित्र देखकर सही मात्रा का प्रयोग करके उनके नाम पूरे कीजिए।छात्रों आकलनक्षमता को जाचने के लिए वर्कशीट का उपयोग किया	भाषा ज्ञान बढ़ाना	छात्र निबंध लेखन से परिचित हैं
				(त्याकरण) 1. नाम वाले शब्द उददेश्य - छात्रों को नाम वाले शब्दों से परिचित कराना अपने घर क आसपास कुछ पौधे लगाओ और 'वृक्ष हमारे मित्र, इस विषय पर निबंध लेखन कीजिए	उद्गामी,स्पप्टीकरण पद्धविअपने आसपास के परिसर का निरिक्षण करो और उसमें नजर आ रही नाम वाले शब्दों की सूची बनाइए	नवनिर्मि तिक्षम विचार भाषा ज्ञान	छात्र नाम वाले शब्दों से परिचित हैं

2	जून	12	3. मीठा सगझ उददेश्य-मेल- जोल, एकता इन गुणों का विकास तथा झगड़ा न करने की सीख देना	स्पष्टीकरण पद्धति गीत गायन, स्पष्टीकरण पद्धतिद्ध से बनाए जाने वाले पदार्थोंका कोलाज बनाइए  छात्रों में सामाजिक तथा भावनिक संवेदन और निरिक्षणतथा स्परीकरण में सक्षम होना	गहन तथा विचारादमक स्रोचपर्यावरण संरक्षण	बच्चे मिल-जुल कर रहते हैं बड़ों का सम्मान करते हैं
			व्याकरण- समान लय वाने शब्द उददेश्य-छात्रों को समान लय वाले शब्दों की जानकारी देना	उद्गामी,स्पष्टीकरण पद्धतिदी गई फूर्लो की माला में सही समान लय वाले शब्द लिखिए	नवनिर्मि तिक्षम विचार भाषाभ्यास	छात्र समान लयवाले शब्द लिखते है
			4. बदल गई सुहानी उद्देश्य-छात्रों को आत्मिनर्भरता, व्यवस्थितता का महत्त्व बताना  अच्छी आदर्ते सीखने के लिए प्रेरित करना	कथा कथन, स्पष्टीकरण पद्धतिछात्रों मे अच्छी आदतों का विकास होना और आत्मिर्निर होना रंगीन पेंसिलों की छीलन से ग्रीटिंग कार्ड को सजाकर अपनी सहेली/मित्र को दीजिए	गहन तथा विचारात्मक सोचसंवेदनश् गीलता	बच्चे जिम्मेदार आत्मिनिर्भर बनेंगे अच्छी आदते सिखना
			व्याकरण -नाम की जगह आनेवाने शब्द उद्देश-नाम की जगह आनेवाने शब्दों की जानकारी देना	उद्गामी,स्पष्टीकरण पद्धतिकार्ड खेल के जरिए नाम की जगह आने वालेशब्दों का उपयोग करके वाक्य बनाओं	नवनिर्मि तिक्षम विचार भाषाभ्यास	छात्र नामवाले शब्द सिखते हैं   छात्र वर्णों का तथा स्वरों की मात्राओं का सही तरीके से उपयोग करते है
			•चित्रवर्णन - छात्रों को चित्रवर्णन से परिचित कराना	स्पष्टीकरण पद्धतिकोई खेल जैसे- कबड्डी, क्रिकेट मैच देखो उसका बारिकी से निरिक्षण करा और उसका चित्रवर्णन करो	संप्रेषण, नवनिर्मि तिक्षम विचार भाषाभ्यास	छात्र से चित्रवर्णन परिचित है तथा चित्रवर्णन करते हैं

3	<b>जु</b> लै	21	(व्याकरण) लिंग उददेश-छात्रों को लिंग परिवर्तन से परिचित काराना   (व्याकरण) वचन उददेश-छात्रों को वचन परिवर्तन से परिचित काराना	उद्गामी,स्पष्टीकरण पद्धतिचित्रों को देखो और उनके लिंग बदालकर लिखों  विषय स्पष्टीकरन तथा विष्टलेषन के लिएउद्गामी,स्पष्टीकरण पद्धतिशब्द जाल में लिखे शब्दों में से एकवचन वाले शब्द खोजिए	नवनिर्मि तिक्षम विचार भाषाभ्यास संप्रेषण,भाषा भ्यास	छात्र लिंग परिवर्तन से परिचित है   लिंग परिवर्तन करते है   छात्र वचन परिवर्तन से परिचित है   वचन परिवर्तन करते है
4	अगस्त	20	5 • साजग बच्चे उद्देश- स्वच्छता, प्रकृति प्रेम, समस्या- समधानइन गुणों के लिए प्रेरित करना  व्याकरण • विशेषता बतानेवाले शब्द उद्देश्य-छात्रों को विशेषता बताने वाले शब्दों से परिचित कराना	पुनरावर्तनप्रथम घटक चाचणी 2021 22 स्पष्टीकरण, नादयीकरण पद्धतिइस कहानी का अभिनय करो छात्र समस्या का समाधान कर सर्केगे उद्गामी,स्पष्टीकरण पद्धतिउनका वाक्य में प्रयोग करो   विशेषता बतानेवाले शब्दों का परिचय	पारस्पारिक सहस्रंबंध भाषाभ्यासनद ानिर्मेतिक्षम विचार भाषाभ्यास	छात्र अपना परिसर स्वच्छ रखते है छात्र सहदयी बन गए है  छात्र विशेषता बताने वाले शब्दी से परिचित है तथा विशेषण का वाक्य में प्रयोग करते है
5	सितंबर	20	6. सतरंगी इंद्रधनुष उददेश्य-छात्रों को रंगों के प्रसन्नता की जानकारी देना तथा अनुशासन का महत्त्व समझाना अपठित गद्यांश छात्रों को अपठित गद्यांश को पढकर उत्तर लिखने से परिचित कराना	कथनात्मक, स्पष्टीकरण पद्धविखेलों के गीवों का संग्रह करो वथा अपने पसंदीदा खेल के बारे में जानकारी लिखो  स्पष्टीकरण पद्धविदिए गए अपठिव गद्यांश को पढ़कर प्रश्नों के उत्तर लिखो  बच्चे प्रसन्नवा रहेंगीमात्रा को सुक्ष्मवा समझना वथा पढना और पहचानना	गहन तथा विचारात्मक सोचवैज्ञानिक दृष्टिकोन भाषाज्ञान,नव निर्मितिक्षम विचार	छात्र स्वस्थ जीवनशैली अपनाते हैं   खेल के बारे में जानकारी बताते हैं   छात्र अपठित गद्यांश को पढकर उत्तर लिखने से वाकीफ हैं

			7. जाड़े की धूप उददेश्य-छात्रों को मौसम की तथा प्रकृति के बदलाव की जानकारी देना	गीत गायन , स्पष्टीकरण पद्धति धूप में निकलते हुए हमें क्या-क्या सामान अपने पास रखना चाहिए? उनके चित्र बनाकर नाम भी लिखिए	नवनिमाणादम ाक विचार,पर्या वरण संरक्षण	छात्र प्रकृति से प्रेम करते हैं  मौसम के बारे में जानकारी बताते हैं
6	अक्तुबर	12	8. अब हम दोस्त हैं उददेश्य -छात्रों के मित्रता, सहायता, पशु-पक्षियोंसे प्रेम आदि गुणों का विकास करना	कथन, स्पष्टीकरण पद्धति अपने घर के बड़ो से या अन्य किताब की सहायता से सच्ची मित्रता पर कोई अन्य काहानी पढ़िए/सुनिए और कक्षा में सुनाइए	गहन तथा विचारात्मक सोच,पर्या वरण संरक्षण	छात्र मित्रता का महट्ट समझते हैं  छात्र कहानी सबके सामने अभिव्यक्त करतेहैं
			(व्याकरण)श्चाब्दमंडार उददेश्य –छात्रों की समानार्थीं, विलोम, अनेकार्थीं,समान तुक वाले शब्द आदि के बारे में जानकारी देना	अवगामी, स्पष्टीकरण पद्धित दिए गए शब्दों के समानार्थी, विलोम, अनेकार्थी, समान तुक वाले शब्द लिखिए	भाषाभ्यासप्रभ गावशाली विचार - विमर्श	छात्र शब्दभंड़ार से परिचित है तथा भाषा का सूजनाटमक प्रयोग करते है
			9.जैसी हूँ मैं अच्छी हूँ उददेश्य- संतोष, खुशी, आत्मगौरव जैसे गुणों का विकास करना	कथन, स्पष्टीकरण पद्धति अपने खिलौनों की सूची बनाओ और किसी एक खिलौनों का चित्र बनाकर उसमें मनपसंद रंग भरो   छात्र अपने विचारोंको प्रस्तुत करते	पारस्पारिक सहस्रांबंध, प्रेम, बंधुता	छात्र संतोषी बन गए है तथा सदैव प्रसन्न रहने लगे है
			•गिनती उददेश्य – छात्रों को अंक तथा अक्षरों में गिनती के बारे में जानकारी देना	स्पष्टीकरण पद्धिति दिए गए खेलों में कितने खिलाड़ी होते है यह अंक तथा अक्षरों में लिखो	परस्पारिक सहसंबंध,गह न विचारात्मक स्रोच भाषाभ्यास	छात्र अंक तथा अक्षरों को गिनते है तथा अंकों के लिए सही अक्षरों का प्रयोग करते है

7	नवंबर	21	10. मानू का घर उददेश्य — छात्रों को धमंडन करना, अतिथि सत्कार, परिश्रम का महत्त्व आदि बातों की जानकारी देना  स्थाकरण- कान उददेश्य-छात्रों को कान सेपरिचित कराना	कथन, स्पष्टीकरण पद्धति पशु – पक्षियों को उनके धर के साथ मिलाइए बच्चे धमंड नहीं करेंगे अतिथियों का उचित सरकार करेंगे उद्गामी,स्पष्टीकरण पद्धतिअपने बारे में आपने कल क्यांकिया था, आज क्या किया और कल क्यां करोंगे इसके बारे में चार— चार वाक्य लिखिए	पारस्पारिक सहसंबंध बंधुता नवनिर्मि तिक्षम विचारसमायो जन समस्या निराकरण	छात्र संवेदनशील बन गए है  अतिथियों का उचित सत्कार करते है  छात्र काल से परिचित है तथा वाक्य किस काल में है यह पहचानते है
8	दिसंबर	19	11.कहाँ जाए हम उददेश्य- छात्रों को वन्य जीवों का संरक्षण, प्रकृति प्रेम आदि का महत्त्व समझाना   व्याकरण - विरामचिह्न	गायन, स्पष्टीकरणपद्ध्विअपने घर के आस-पास कोई भी एक पौधा लगाओ और उसका खयाल रखो  अवगामी, स्पष्टीकरण पद्धवि विष गए अनुच्छेद में सही विरामचिह्नों का प्रयोग करके फिरसे लिखिए	पारस्पारिक सहसंबंध, संवेदनशीलत ा,पर्यावरण भाषाज्ञान,नव	पारस्पारिक सहसंबंध, संवेदनशीलता,गहन तथा विचारात्मक सीच, वैज्ञानिक दृष्टिकोन,पर्यावरण संरक्षण
			उददेश्य- छात्रों को विरामचिह्नों से तथा उनके उपयोग से परिचित कराना   •होली के रंग उददेश-छात्रों को ट्योहारों का महट्टव समझाना	छात्रों का शब्द भांडार वडा शब्द वाचन मे सक्षम बने छात्र ने अपनी स्वस्थ जीवन शैली का अवलंब	निर्मितिक्षम विचार गहन तथा विचारात्मक सोच, वैज्ञानिक	बच्चे लिखते समय विराम चिन्हनों का प्रयोग करेंगे बच्चे संतोषी बनेंगे सदा प्रसन्न रहेंगे स्वस्थ जीवन शैली अपनाएगे समस्या का समाधान
				किया	दृष्टिकोन,पय विरण संरक्षण	करेंगे
9	जनवरी	21	•परंपरागत खेल उददेश्य- छात्रों को खोलों का महत्त्व समझाना तथा परंपरागत खेलों से परिचित कराना	कथन, स्पष्टीकरण पद्धति दिए गए चित्रों को देखो और शब्द पहेली को सुलझाओ कथन ,स्पष्टीकरण पद्धति अपने माता-पिता की मदद लेकर फलों की चाट बनाइए	गहन तथा विचारात्मक स्रोच,पर्या वरण संरक्षन	बच्चे खेलों के बारे में बता पाएगें मिलजुलकर खेलेंगे छात्र खेल का महत्त्व को समझते है

			• <b>अनुच्छेद लेखन</b> उद्देश्य-छात्रों को अनुच्छेद लेखन की जानकारी देना	बच्चो से स्थिति विषेश पर प्रतिकिया को अभिव्यक्त करवाना स्पष्टीकरण पद्ध्ति अंतरिक्ष के किसी भी एक ग्रह की प्रतिकृति बनाइए और उसके बारे में 10 वाक्य में जानकारी लिखिए	भाषाज्ञान,नव निर्मितिक्षम विचार	छात्र अनुच्छेद लेखन से परिचित है
10	फरवरी	20	13 • कहानी फर्लो की उद्देश्य-छात्रों को स्वस्थ जीवनशैली तथा फलों का महट्टेव समझाना	द्वितीय चाचणी परीक्षा 2021- 22  स्पष्टीकरण पद्धतिछात्र ने अपनी स्वस्थ जीवन शैली का अवलंब कियाछात्र को स्वस्थ जीवनशैली फलों की जानकारी निर्सगप्रेम तथा शुद्ध शब्दों का परिचय करवानाअपने माता-पिता की मदद लेकर फलों की चाट बनाइए	सहसंबंध,भाष गभ्याससंप्रेषण र, सहसंबंध,वक त की पाबंदी	छात्र संतोषी बन गए है तथा सदैव प्रसन्न रहने लगे है
			<b>व्याकरण- वाक्य</b> उद्देश-छात्रों ाके वाक्य निर्माण की जानकारी देना	उद्गामी, स्पष्टीकरण पद्धतिदिए गए शब्दों को सही कम में लगाकर सार्थ क वाक्य बनाइए	भाषाज्ञान,नव निर्मितिक्षम विचार	छात्र वाक्य निर्माण से परिचित है तथा सार्थक वाक्य बनाते है
	March			Annual Exam 2021-22		

# विदया प्रतिष्ठान संचलित

# इंदापूर इंग्लिश मेडियम स्कूल, इंदापूर

# वार्षिक नियोजन २०२२-२३

# इयत्वा 2 री विषय -मराठी

31	महिना	ए.दि	वासिका	घटक व	कला एकात्मिकरण	२१ व्या	अध्ययन निष्पद्वी
•				उद्दिष्टे	शै -पध्दती अध्यापन	शातकातील	
क				Sique	शास्त्र अनुभवादमक	कौशल्ये	
					शिक्षण		
1	<b>एप्रि</b> ल	21	16	स्वर व्यंजने चौदाखडी शब्दलेखन उजळणी विदया र्थाना वर्ण मालेतील अक्षरे व ध्वनी ओळखण्यास प्रेरित करणे .	शराव शिक्षक वर्गात स्वर ,त्यंजन यांची उजळणी घेताात . छोटे छोटे शब्द ,वाक्य यांचे वाचन लेखन व सराव घेताात . अनुभवात्मक शिक्षण लिखित छापलेल्या मजकुरातील अक्षर, शब्द आणि वाक्य	संप्रेषण स्वयंआध्ययन नीटनेटकेपणा	विदयार्थी वर्ण मालेतील अक्षरे व त्याचे ध्वनी अचूक ओळखतात स्वर व्यंजने व चौदाखडी अचूक वाचतात •
					असा प्रत्येक संबोध स्पष्ट ओळखतात.		
				चित्रवाचन  उदिवष्टे विद्यार्थ्यांना स्वभाषेत चित्राचे वाचन करण्यास प्रेरित करणे भाषण कौशल्ये विकसीत	चर्चा पध्दती शिक्षक वर्गात विविध खेळ व त्यांचे नियम या विषयी चर्चा करतात. अनुभवात्मक शिक्षण विद्यार्थी खेळांच्या नियमांचा अवलंब करून खेळ खेळतात.	संप्रेषण स्वयंआध्ययन नीटनेटकेपणा	विद्यार्थी स्वभाषेत चित्र वर्णन करतातः चित्रावरून गोष्ट तयार करतात व सांगतातः

	करणे .	कला एकादिमकरण		
		विविध खेळांची चित्रे		
		चिटकवतात व		
		त्याखाली त्या		
		खेळाचे नाव		
		लिह्वात •		
	2.देवा तुझे	गायन व स्पष्टीकरण	संप्रेषण	विद्यार्थी कविता
	किती गाणे?	पद्धत	चिकिद्सक	तालासुराता गायतात
	उद्दिष्टे	शिक्षक वर्गात	विचार	व निसर्गरम्य
	्र विद्यार्थ्याना	कविता स्वःत गातात	स्वयंअध्ययन	वस्तूचे वर्णन
	कवितेचे	व विद्यार्थ्यानकडून		करतात •
	तालासूरात	गाऊन घेतात .		
	गायन	कला एकाद्मिकरण		
	करण्यास व	विद्यार्थी संगीताच्या		
	निसर्गरम्य	माध्यमातून गीत		
	वातावरणात	गायन करतात•		
	जाण्यास प्रेरित	अनुभवादमक शिक्षण		
	करणे .	विद्यार्थी निसर्ग		
		सानिध्यात जाऊन		
		त्याचा आस्वाद		
		घेतात •		
	C 2 2		*n	n 0
	3 . डिगोरी	गायन पध्दत	संप्रेषण	भाषेतील विशिष्ट
	उदिदष्टे	शिक्षक वर्गात	परस्पर	ध्वनी आणि शब्द
	विद्यार्थ्याना	कविता स्वःत गातात	सहकार्य	यांच्याशी खेळण्याचा
	भाषेची आवड	व विद्यार्थ्यानकडून		आनंद घेतात . उदा .
	निर्माण करणे.	गाऊन घेतात •		भिंगोरी डिंगोरी
	श्रवण व भाषण	कला एकाद्मिकरण		
	कौशल्य	संगीताच्या		
	विकसीत	माध्यमातुन		
	करणे.	गीतगायन करतात •		
		अनुभवादमक शिक्षण		
		दैनंदिन जीवनातील		
		विविध खेळण्यांचा		

					आनंद घेतात .		
2	जून	26	20	5 • फुलपाखरू  उदिवर्ष्टे विद्यार्थ्यांना कवितेचे तालासुरात साभिनय गायन करण्यास प्रेरित करणे • श्रवण व भाषण कौशल्य विकसीत करणे •	गायन पद्धती शिक्षक वर्गात कविता स्वःत गातात व विद्यार्थ्यानकडून गाऊन घेतात . कला एकात्मिकरण विद्यार्थी संगिताच्या माध्यमातुन गीत गायन करतात . अनुभवात्मक शिक्षण . विद्यार्थी निर्सगातील घटकांचा आनंद घेतात .	संप्रेषण स्वयंअध्ययन नीट नेटकेपणा	विद्यार्थी कविता तालासुरात गातातः निसर्गातील घटनांचे निरीक्षण करून त्यावर चर्चा करतातः
				4 • चतुर हिराबाईउदिदष्टे विद्यार्थीना प्रसंगावधान राखण्यास प्रोत्साहिता करणे • श्रवण व भाषण कौशल्य विकसीत करणे •	कथनात्मक स्पष्टीकरण शिक्षक विद्यार्थीना हिराबाईने चतुराईने आपला बैल कसा परत मिढवला याचे स्पष्टीकरण करतातः कला एकात्मिकरण आपल्या आवडत्या प्राण्याचे चित्र काढतात व ते रंग देतातः अनुभवात्मक शिक्षण विद्यार्थी दैनंदिन जीवनात अनपेक्षित परिस्थितीशी जुळवून	चिकित्सक विचार क्षमता प्रामाणिकपणा	स्वतच्या भाषेत ऐकलेली गोष्ट सांगण्याचा प्रयत्न करतातः दैनंदिन जीवनात प्रसंगावधानाने वागतातः

					घेतात •		
				6 . चंपकला शाबासकी मिळाली उदिवष्टे विद्यार्थ्यांना स्वच्छतेचे पालन करण्यास प्रेरित करणे .	कथनात्मक स्पष्टीकरण शिक्षक विद्यार्थीना चंपकमूळे रस्ता कसा स्वच्छ राहु लागला याचे कथनात्मक स्पष्टीकरण करतातः अनुभवात्मक शिक्षण विद्यार्थी ओला कचरा व सुका कचरा याचे विलगीकरण करतातः स्वच्छतेच्या नियमांचा अवलंब	नेतृत्व पुढाकार सामाजिक कौशल्य नीट नेटकेपणा	विद्यार्थी स्वतचे घर व परिसर स्वच्छ ठेवतात.
3	जु <i>लै</i>	26	20	7 वडेश बहरता उदिवष्टे श्रवण व भाषण कौशत्य विकसीत करणे • विद्यार्थींना परस्परावलंबना चे महत्व पटवून देणे •	शिक्षक विद्यार्थीना वडेश कसा बहरता	चिकित्सक विचार सामाजिक कौशल्य पर्या वराण संरक्षण	विद्यार्थी दैनंदिन जीवनत एकमेकांना मदत करतात •

8. चित्रवाचन उदिदष्टे विद्यार्थीचे निरीक्षण व भाषण कौशल्य विकसीत	वर्णन पध्दती चर्चा पध्दती शिक्षक वर्गात वेगवेगळया खेळणीचे वर्णन करतात. अनुभवात्मक शिक्षण	संप्रेषण स्वयंआध्ययन	विद्यार्थी आवडत्या खेळण्यांविषयी माहिती सांगतात •
करणे विद्यार्थी ना आवडणा-या वस्तूंचे व खेळण्यांचे वर्ण न करण्यास प्रेरित करणे .	विद्यार्थी खेळणी खेळतात • खेळणी व्यवस्थित हाताळतात •		
9. हळूच या हो <b>उदिदण्टे</b> विद्यार्थाची निरीक्षण क्षमता वाढविणे.	गायन वर्णन पहदती शिक्षक विद्यार्थीना कविता स्वःत गाऊन दाखवतात व विद्यार्थानकडून गाऊन घेतात । त्याचबरोबर दवबिदूचे वर्णन करतात । कला स्कात्मिकरण निसर्गावर आधारीत कविता गाणी गातात । अनुभवात्मक शिक्षण विद्यार्थी फुलांचे उपयोग महत्व जाणतात व योग्य ठिकाणी त्यांचा वापर करतात ।	संप्रेषण पर्या वरण संरक्षण	विद्यार्थ्या आपल्या परिसरातील पुलांचे निरीक्षण करतात •
	उजळणी घटक चाचणी १ ली		

					2022 23		
4	ऑगरः	23	19	10 . चिंदू	कथनाटमक	नवनिर्मान	विद्यार्थी
	ट			कसला चिंदू	स्पष्टीकरण	क्षमता नीट	स्वच्छतेच्या सवयी
				हसला	शिक्षक विद्यार्थीना	नेटकेपणा	स्वतः जीपासतात व
				<del></del>	चिंदू कस आनंदी हो	व्यवस्थितपणा	इतरांनाही
				उद्दि <b>द</b> ष्टे	तो हे कथा स्वरूपात		जोपासण्यास प्रस्ति
				विद्यार्थ्याना	सांगतात •		करतात •
				स्वच्छतेच्या	कला एकादिमकरण		
				स्रवयी अंगी	विद्यार्थ्यी शरीर		
				बाळगण्यास	स्वच्छ ठेवण्यसाठी		
				प्रोत्साहित	लागणा-या वस्तूंची		
				करणे .	चित्रे काढतात व		
					एका वाक्यात त्याचा		
					उपयोग लिहतात .		
					अनुभवादमक शिक्षण		
					विद्यार्थी शरीराची		
					स्वच्छता ठेवतात .		
				11 • भेळ	चर्चा पध्दती	सहयोग	विवीध पदार्थाचा
				उदिदष्टे	भेळ कशी करायची	संप्रेषण	वापर करून
				भेळ तयार	यावर वर्गात शिक्षक	नवनिर्मीती	विद्यार्थी भेळ
				करण्याची कृती	व विद्यार्थी चर्चा		बनवतात •
				समजावणे •	करतात •		
				विद्यार्थ्याच्या	कला एकादिमकरण		
				निरिक्षण	विद्यार्थी भेळ तयार		
				क्षमतेचा	करण्याठी लागणा-या		
				विकास करणे.	पदार्थाची चित्रे		
					काढवात व रंग		
					देतात व त्यांची		
					नावे लिहतात .		
					अनुभवादमक शिक्षण		
					विद्यार्थी वेगवेगळे		
					पदार्थ बनवतात .		
	<u> </u>						

				12 • पाऊस	कथनादमक	संप्रेषण	विद्यार्थी
				प <u>ू</u> ले	स्पष्टीकरण	भावनांचे	पावसाळयातील
				उदिद <b>र</b> टे	शिक्षक विद्यार्थीना	समायोजन समायोजन	रस्वःताच्य गमती
				विद्यार्थ्याना	पावसात भिजर्ण या	निर्णय क्षमता	
				पावसाळा	ससीबाच्या गमती	lolold diolen	Stotch Gholener.
					सागवाव		
				ऋतूमधे निसर्गात			
				ामसमात होर्णा या	अनुभवादमक		
					शिक्षण.		
				बदलांविषयी	विद्यार्थी पावसावर		
				माहिती देणे.	आधारित गाणी		
					गातात •		
5	सप्टेंबर	26	21	15 चित्रवाचन	वाचन चर्चा पध्दती	संप्रेषण	विद्यार्थी चित्र पाहून
				उद्दिष्टे	शिक्षक व विद्यार्थी	चिकिद्सक	चित्रातील प्रत्येक
				विद्यार्थीना	वर्गात जंगली प्राणी,	विचार	प्राण्याविषयी माहिती
				चित्रवाचन	पाळीव प्राणी, जलचर		सांगतात •
				करण्यास प्रेरीत	प्राणी यावर चर्चा		
				करणे.	करतात •		
					कला एकाद्मिकरण		
					विद्यार्थी जंगली		
					प्राणी, पाळीव प्राणी,		
					जलचर प्राणी प्रत्येकी		
					5 चित्रे वहित		
					चिकटवतात व		
					द्यांची नावे		
					लिहतात •		
					अनुभवादमक शिक्षण		
					प्राण्यांविषयी		
					्र थोडक्यात माहिती		
					सागतात •		

				16 • चुलीवरची	गायन स्पष्टीकरण	सहयोग	विद्यार्थी कवितेचे
				खीर	पध्दती शिक्षक	संप्रेषण	तालासुरात समजपूर्व
				उद्दिद <u>ष</u> ्टे	विद्यार्थींना कविता		क गायन करतात
				विद्यार्थीना	स्वःत गाऊन		<i>त्</i> याचबरोबर
				भाषेतील	दाखवतात व		शब्दांच्या आणि
				विशिष्ट ध्वनि	विद्यार्थ्यानकडून		ध्वनिंच्या उच्चारांची
				आणि शब्द	गाऊन घेतात•		मजा घेत लय
				यांच्याशी	अनुभवादमक शिक्षण		आणि ताल असणारे
				खेळण्याचा	विद्यार्थी जेवणात		शब्द तयार
				आनंद देणे.	खीर पुरी यांची जोडी		करतात •
					असते तशी इतर		
					कोणत्या पदार्थाची		
					जोडी असते ते		
					सांगतात •		
					उदा आमरस पुरी		
					उजळणी सत्र परिक्षा		
					पहिली 2022 23		
6	ऑक्टो	15	11	17 . दिनदर्शिका	चर्चात्मक प्रश्नोत्तरे	संप्रेषण	विद्यार्थी दिनदर्शिकेचे
	बर			उद्दि <b>द</b> ष्टे	पध्दती	चिकि।दसक	अचुक वाचन
				विद्यार्थ्याना	शिक्षक विद्यार्थ्यीना	विचार	करतात •
				दिनदर्शिकेचे	दिनदर्शिका दाखतुन		
				वाचन व महद्व	प्रश्न विचारतात •		
				समजावुन	अनुभवादमक शिक्षण		
				स्रांगणे •	विद्यार्थी दैनंदिन		
					माहितीसाठी दिनदर्शि		
					केचा वापर करतात•		
				18 • हिवाळा	वर्णन स्पष्टीकरण	संप्रेषण	विद्यार्थी हिवाळयातील
				उदिदष्टे	पध्दती	भावनांचे	गमती जमती
				विद्यार्थ्याना	शिक्षक विद्यार्थीना	स्रमायोजन	सांगतात •
				हिवाळा ऋतुची	हिवाळा ऋतुमध्ये	निर्णय क्षमता	
				माहिती देणे व	असलेले वातावरण व		
				त्याचे वर्णन	येणारी फळे याचे		
				करण्यास	वर्णन करतात.		

				प्रोत्साहन देणे •	कला एकात्मिकरण विद्यार्थ्यी थंडीमध्ये कोणकोणती फळे येतात याची चित्रे चिटकवतात व नावे लिहतात . अनुभवात्मक शिक्षण ऋतुमध्ये होणा-या बदलानुसार स्वतःच्या सवयी बदलतात .		
7	नोर्व्हें ब र	25	20	चंगणकाची करामत उदिवष्टे विद्यार्थ्यांना संगणकाचे उपयोग व त्याची वौशिष्ट्ये सांगणे.	चर्चा प्रश्नोत्तरे पश्दती शिक्षक विद्यार्थीना संगणकाच्या खोलीत नेऊन • संगणकावर वेगवेगळे प्रश्न विचारतात • कला एकात्मिकरण विद्यार्थी संगणकाचे चित्र काढतात व त्यांच्या विविध भागांना नावे देतात • अनुभवात्मक शिक्षण विद्यार्थी संगणकावर चित्र काढतात व रंग भरतात •	चिकि दसक विचार तंत्रज्ञान साक्षरता	विद्यार्थी संगणकाचे उपयोग सांगतात •
				20 कणभर तीळ <b>उदिदर्ष्टे</b> कवितेचे समजपूर्वक गायन करणे विद्यार्थ्यांना	गायन स्पष्टीकरण पध्दती शिक्षक विद्यार्थ्यीना कविता स्वःत गाऊन दाखवतात व विद्यार्थ्यानकडून	स्वयंअध्ययन संप्रेषण नीट नेटकेपणा	विद्याथी कवितेचे तालासुरात समजपूर्व क गायन करतात •

				भाषेविषयी	गाऊन घेतात •		
				आवड निर्माण	कला एकाद्मिकरण		
				करण्यास प्ररित	विद्यार्थ्यी तीळा पासून		
				करणे .	बनलेल्या कोणद्याही		
					एका पदार्थाची कृती		
					सांगतात •		
					अनुभवादमक शिक्षण		
					स्तिवद्यार्थी तीळापासून		
					बनवलेले पदार्थ		
					खातात•		
				21. आपला	चर्चा स्पष्टीकरण	संप्रेषण देश	विद्यार्थी भारतात
				भारत	पद्धती	प्रेम समता	कोण कोणत्या
				उद्दिष्टे	शिक्षक व विद्यार्थी	बंधुता	बाबतीत विविधता
				विद्यार्थ्याना	वर्गात भारतात		आहे या विषयी चर्चा
				भारतातील	कोणकोणते सण,		करतात •
				विविधतेतील	उत्सव, पिके, धान्य,		
				एकता	पोशाख आहेत यावर		
				समजावणे •	चर्चा करतात •		
					कला एकात्मिकरण		
					भारतातील विविधता		
					दर्शेवणारी माहिती		
					मिळवतात •		
					अनुभवादमक शिक्षण		
					विद्यार्थी भारतीय		
					असल्याचा अभिमान		
					बाळगतात •		
8	डिसेंबर	21	17	22 • चित्रवाचन	चर्चा व वर्णन	संप्रेषण	विद्यार्थी दिवसा व
				उद्दिष्टे	पध्दाती	चिकित्सक	रात्री परिसरात
				विद्यार्थ्याच्या	शिक्षक वर्गात सूर्यो	चिचार क्षमता	होणारे बदल
				निरीक्षण	दयाच्या वेळी		सांगतात
				क्षमतेचा	असर्णा या		
				विकास करणे	वतावरणाचे वर्णन		
				व त्यांना गप्पा	करतात •		

				मारण्यासाठी प्रेरीत करणे	अनुभवात्मक शिक्षण विद्यार्थी चित्रातील गोर्प्टीचा दैनंदीन घटनांशी सहसंबंध लावतात •		
				23 • मंगळावरच ी शाळा उदिदर्ष्टे विद्यार्थ्याच्या कल्पनाशक्तीचा विकास करणे •	वर्णन स्पष्टीकरण पध्दती शिक्षक वर्गात मंगळावरच्या शाळेचे वर्णन करतात कला एकात्मिकरण विद्यार्थी मंगळावरच्या शाळेचे चित्र रेखाटतात अनुभवात्मक शिक्षण विद्यार्थी स्वःताच्या कल्पनेने कथा कविताते भर घालतात	संप्रेषण चिकित्सक विचार सर्व जनशीलता	विद्यार्थी एखादी कविता स्वःताच्या कल्पनेने पूर्ण करतात •
					उजळणी घटक चाचणी <b>२</b> री		
9	जानेवा री	26	21	25 · फुग्या रे उदिवष्टे विद्यार्थ्यांना भाषेविषयी आवड निर्माण करणे · भाषेतील विशिष्ट ध्वनी व शब्द यांच्याशी खेळणे ·	वर्णन पध्दती शिक्षक वर्गात विद्यार्थ्यांना फुलांच्या संमेलनात कोणकोणते कार्यक्रम झाले याचे वर्णन करतात • कला एकात्मिकरण विद्यार्थी कोणकोणत्या कार्य कमाला फुलांची सजावट केली जाते	संप्रषण स्वयंअध्ययन	विद्यार्थी भाषेतील विशिष्ट ध्वनी व शब्द यांच्याशी खेळण्याचा आनंद लुटतात •

				26 • मांजरांची दहीहंडी उदिदष्टे विद्यार्थीना आवडत्या कथेचे वाचन करण्यास प्रस्ति करणे •	त्याची सचित्र नावे निहतात.  कथनात्मक स्पष्टीकरण पद्धती शिक्षक विद्यार्थीना मांजरांनी केलेल्या दिहहंडीचे स्पष्टीकरण करतात.  कला एकात्मिकरण विद्यार्थी आपल्या आवडत्या प्राण्याचे चित्र काढतात व प्राण्यांची काळजी घेतात.	सहयोग सहकार्य वृद्धी एकदा	विद्यार्थी स्वःताच्या आवडीने कथा वाचतात व त्याविषयी प्रतिक्रिया देतात •
				27 . चांदोबाच्या देशात उदिदण्टे विद्यार्थाच्या कल्पनाशक्तीला वाव देणे . विद्यार्थाना कवितेचे तालासुरात गायन करण्यास प्रेरित करणे .	गायन स्पष्टीकरण पध्दती शिक्षक विद्यार्थ्यींना कविता स्वःत गाऊन दाखवतात व विद्यार्थ्यानकडून गाऊन घेतात	चिकि त्सक विचार संप्रेषण	विद्यार्थी कवितेचे तालासुरात गायन करतात •
10	पेखुवार ी	23	19	28 मोर पिसारा उदिवरे जे आहे त्यात समाधान मानले पाहिजे ही शिकवण विद्यार्थ्याना	कथनात्मक स्पष्टीकरण पद्धती शिक्षक चिचू उंदीराच्या वाढत गेलेल्या अपेक्षेचे स्पष्टीकरण करतात	संप्रेषण निरीक्षण क्षमता	विदयार्थी आनंदाने जीवन जगण्याचा व नेहमी आनंदी राहण्याचा प्रयत्न करतात•

			देणे.	अनुभवादमक शिक्षण	
				विदयार्थी आपल्या	
				जीवनातील आणि	
				परिसरातील अनुभव	
				आपल्या मित्रांसोबत	
				कुटूंबासोबत व्यक्त	
				करतात •	
				उजळणी	
11	मार्च	7		द्वितीय सत्र परिक्षा	
				2021 22	

ध्येय इयत्ता 2 रीच्या विदयार्थ्यामध्ये संभाषण कौशल्ये विकसीत करण्यासाठी वर्गामध्ये प्रसंगचित्रे चित्रमालिका दाखवून आडिओ व्हिडिओ क्लिप ऐकऊन व मुल्यमापनासाठी विविध विषयदेऊन वर्षाअखेरपर्यंत शालेय भाषेचा वापर करून संभाषण कौशल्याचा विकास घडवून आणणे.

सौ अधिवनी कुतवळ सौ आक्का थोरवे

#### VidyaPratishthan's Indapur English Medium School, Indapur Annual Plan 2022-23

Std-II Subject – Maths

				Sta-11		Subject – Maths	
Sr. No	Months	Working Days	T.Period	Topic and Objective	Methodology with arts integration, experientallearing and Inclusive education	21stCentury skills.	Learning Outcomes
1	April			- 1.Revision	-	Critical skill develop while compare	
		21	21	To enable the students to.	Explanation on number names, numbers,	numbers Creativity shows while drawing	. Students will be able to
				-recognige the numbers and wite their number names.	-discussion on shapes ,before,after and between numbers.	shapes clock etc.	
				-understand the concept	Demonstration on compare the numbers.		
				before, after and betweencompare the numbers and			
				put the correct sign up to 100.			
				-works with numbers 1 to 100	(Activity- Make the numbers using different digits)		-recogniges the numbers and wite their number names.
				1 to 100.	-Flash cards of numbers 1 and 2 digit numbers. In		-understands the concept before,after and between.
				-applies addition and subtraction of numbers 1 to			-compares the numbers and put the correct sign up to 100.
				100 in daily lifeclassifies objects into groups based on a physical attributes			-works with numbers 1 to 100
				such as shape, size and other observable properties			
				including rolling and sliding.			
							-count objects using numbers 1
							to 100applies addition and subtraction of numbers 1 to 100
							in daily lifeclassifies objects into groups
							based on a physical attributes such as shape,size and other
							observable properties including rolling and sliding.
- 1	Inno				Demonstration on following activity	aammuniaatian	Ctudents will be able to
2	June	15	15	2. Numbers up to 1000	Demonstration on following activity.  Explanation on understand the numbers up to 9999.	communication. Skill develop while discussing with others.	Students will be able to write numbers from 101 to 1000.
				To enable the students to		o.ne.s	- insert numbers just before, just after and just between.
				-to write numbers from 101 to 1000.	Activity.		-recognise numbers upto 9999 and write numerals.
				-to insert numbers just before, just after and just between.	Abacus kit- let us consider the 3 digit numbers 7025.		-understands the place value of each digit.
					7025= 7000+20+5=7 hundred,2 tens and 5 ones.		
					So we put 7beads on the hundred spike. 2 beads on the tens spike and 5 beads on the once spike.		
L						Demonstration skill will develop by doing this activity.	
2	July	26	13	3.Addition	Explaination on while solving problems on addition.	Critical thinking on while creating word problems on addition.	Students will be able to
				To enable students to -understand and apply their	Disscussion on solving word problems  Activity:-	Communication, Experiential learning on Real Life examples on	-understands and apply their
				knowledge of addition to add 3 digit numbers with		additions.	knowledge of addition to add 3 digit numbers with regrouping.
				regrouping learn the skill of solving word problems.	Draw small balls ,Draw lines for counting.		- learnt the skill of solving word problems.
				word proofellis.	By reading story. By creating a scene.		prodens.
	July	26	13		Explanation	Critical thinking while creating the word problems on subtraction.,	Students will be able to - develop the understanding of
				4.Subtraction	On subtraction while solving examples. Problem	Experiential learning on real life situation examples. Life skills	subtraction with regrouping understands and develop the
				To enable students to	Solving Create situation while solving word problem.		skill solving word problems.  - applies subtraction of numbers in daily life
				- develop the understanding of subtraction with regrouping.			in daily inc
				regrouping.			

	Aug	23	23	-To understand and develop the skill solving word problems To apply subtraction of numbers in daily life  Time  To enable students to -Identify and sequence events by time of day and knows related vocabulory learn read/show time to the exact minute acquire the skill of estimating time by developing understanding of how long a minute is name of the week in sequence and knows related vocabulory	-Create a word problems for the following situations on a white sheet 1. Comparision (how many more and how many less) 2. Subtracting a 2-digit number from a 2-digit number  Explanation converting 12 hours to 24 hours time.  Demonstration on showing time by using clock (Maths Lab Model) Communication while answering the questions.  -Problem Solving Method for solving worksheets and word problems on time.  Activity:- Ask them about daily activity and mention the time	Critical thinking while converting time 12 hours to 24 hours and solving real life problems on time.  -Creativity while making model of clock.  -Collaboration/ Communication while doing group activity Experiential learning while making model of clock.	Students will be able to - Identifies and sequences events by time of day and knows related vocabulory learnt read/show time to the exact minute acquires the skill of estimating time by developing understanding of how long a minute is know name of the week in sequences and knows related vocabulory
	Sep	26	13	sort group of object	-Demonstration on cutting and making different shapes. Draw the various shapes.  Exp-learningStudents make a list in their house which things looks in which shapesIdentifies and makes 2D shapes by paper folding,paper cutting on the dot grid ,using lines	Creative skill will develop while making various shapes.	Students will be able to.  Matches and sorts common 2D shapes by features and size  Matches common 3D objects to corresponding shapes and classify them based on observable features  Apply own rule to sort group of object
	Sep			Mid Term Exam			
6	Oct	15	15	1.Multiplication  To enable students to  -Constructs and uses the multiplication facts of 2,3,4,5 and 10 in daily life situationanalyses and applies an appropriate number operation in the situation/context.	-Inductive while solving the multiplication of 2 to 3 digit numbers by 1 and 2 digit numbers.  -Deductive while solving the examples by using the properties of multiplication.  Communication while answering the questions.  -Explanation finding the product of 3 digit number by 2 digit number.  -Problem Solving Method for solving  Activity:-  Find out the age of your family members in years.  Now convert their ages into months	Critical thinking while creating and solving the word problems on multiplication - Collaboration/ communication while doing group activityExperiential learning while verifying daily life problems on currency.	. Students will be able to  -constructs and uses the multiplication facts of 2,3,4,5 and 10 in daily life situationanalyses and applies an appropriate number operation in the situation/context.
7	Nov	25	25	2.Division  To enable the students to  -relate the concept of multiplication to the arrangement of things in an arraysolve daily life problems based on division.	-Activity.  Divide the numbers in the top row by the numbers on the left coloumn and fill in th-Inductive while solving daily life problems based on division.  -Deductive while solving the examples by using the properties of division.  -Explanation finding the product of 2 digit number by 2-3 digit numbers.  Communication while answering the questions.	Critical thinking while solving the daily life word problems on divisionCollaboration/ Communication while doing group activity.  - Experiential learning while verifying daily life problems on divisionArt integrated learning while using colour and card board	relates the concept of multiplication to the arrangement of things in an arraysolves daily life problems based on divisionDivides the given numbers

1	1 1		l	-Divide the given numbers.	-Problem Solving Method for solving e blanks.	Ī	ı
				-Divide the given numbers.	-1 Tobiciii Solving Method for solving e blanks.		
8	Dec	21	21	3. Fraction.  -To enable the students to- understand the difference between the whole collection and a fraction of the collection.			Students will be able to
				concedon.	Explanation about the difference of whole and fraction.		-understand the difference between the whole collection and a fraction of the collection.
						Communication and creative skill develop while doing activity.	
					Activity:- Paper folding eg-halfpart, one-fourth part, one third part.		
9	Jan	26	26		Explanation where to write rupees and paise in coloumn	-communication skill develop while doing the addition and subtraction on	Students will be able to
				4.Money	Activity:-	rupees and paise.	-understands the denomination of commonly used coins and notes
				To enable the students to	Ask to bring rupee notes of different denominations and create a scene for students.		-adds one and two rupee coins to make a given amount
				-understad the denomination of commonly use coins and			-estimates/ guesses the value of every day items
				notes -add one and two rupee coins			
				to make a given amount -estimate/ guess the value of			
				every day items			
11	Feb	22	11	ill UNIT TEST  6. Measurement. To enable the students to	Explanation on standard and non standard units. Hands on learning on liters and milliliters.	Communication Skill will develop while discussion is going on concepts of containers capacity using measuring jars and tea	
11	Feb	22	11	III UNIT TEST  6. Measurement.  To enable the students to  - estimates and measures length/distances and capacities of containers using uniform non-standard units like a	*	Skill will develop while discussion is going on concepts of containers	-estimates and measures length/distances and capacities of
11	Feb	22	11	III UNIT TEST  6. Measurement. To enable the students to  - estimates and measures length/distances and capacities of containers using uniform non-standard units like a rod/pencil,cup/spoon/bucket etc.	Hands on learning on liters and milliliters.  Activity:-	Skill will develop while discussion is going on concepts of containers capacity using measuring jars and tea	-estimates and measures length/distances and capacities of containers using uniform non- standard units like a rod/pencil,cup/spoon/bucket etc. -compares objects as heavier/lighter than using simple
11	Feb	22	11	III UNIT TEST  6. Measurement.  To enable the students to  - estimates and measures length/distances and capacities of containers using uniform non-standard units like a rod/pencil,cup/spoon/bucket	Hands on learning on liters and milliliters.	Skill will develop while discussion is going on concepts of containers capacity using measuring jars and tea	-estimates and measures length/distances and capacities of containers using uniform non- standard units like a rod/pencil,cup/spoon/bucket etc. -compares objects as heavier/lighter than using simple
				III UNIT TEST  6. Measurement.  To enable the students to  - estimates and measures length/distances and capacities of containers using uniform non-standard units like a rod/pencil,cup/spoon/bucket etc.  compares objects as heavier/lighter than using simple balance.	Hands on learning on liters and milliliters.  Activity:-  Concept of container's capacity using Measuring Jars and Teaspoons	Skill will develop while discussion is going on concepts of containers capacity using measuring jars and tea spoons	-estimates and measures length/distances and capacities of containers using uniform non- standard units like a rod/pencil,cup/spoon/bucket etc. -compares objects as heavier/lighter than using simple
11	Feb	22	11	III UNIT TEST  6. Measurement.  To enable the students to  - estimates and measures length/distances and capacities of containers using uniform non-standard units like a rod/pencil,cup/spoon/bucket etc.  compares objects as heavier/lighter than using	Hands on learning on liters and milliliters.  Activity:-  Concept of container's capacity using Measuring Jars and Teaspoons  Demonstration on different pictures and sort out	Skill will develop while discussion is going on concepts of containers capacity using measuring jars and tea spoons  Critical thinking on count the numbrs of vehicles park your building and create a chart on it. Creative thinking on draw the various objects convert into data	-estimates and measures length/distances and capacities of containers using uniform non- standard units like a rod/pencil.cup/spoon/bucket etccompares objects as heavier/lighter than using simple balance.  -Students will be able to -Classifies objects into given
				III UNIT TEST  6. Measurement.  To enable the students to  - estimates and measures length/distances and capacities of containers using uniform non-standard units like a rod/pencil,cup/spoon/bucket etc.  compares objects as heavier/lighter than using simple balance.  7. Data Handling  To enable the students to  - learn to make list in the form	Hands on learning on liters and milliliters.  Activity:-  Concept of container's capacity using Measuring Jars and Teaspoons  Demonstration on different pictures and sort out the pictures. Explanation on how to sort out data	Skill will develop while discussion is going on concepts of containers capacity using measuring jars and tea spoons  Critical thinking on count the numbrs of vehicles park your building and create a chart on it.  Creative thinking on draw the various	-estimates and measures length/distances and capacities of containers using uniform non-standard units like a rod/pencil,cup/spoon/bucket etccompares objects as heavier/lighter than using simple balance.  -Students will be able to -Classifies objects into given categories and count the numbers of objects in each category.
				III UNIT TEST  6. Measurement. To enable the students to  - estimates and measures length/distances and capacities of containers using uniform non-standard units like a rod/pencil,cup/spoon/bucket etc.  compares objects as heavier/lighter than using simple balance.  7. Data Handling  To enable the students to	Hands on learning on liters and milliliters.  Activity:-  Concept of container's capacity using Measuring Jars and Teaspoons  Demonstration on different pictures and sort out the pictures. Explanation on how to sort out data and how to write numbers.	Skill will develop while discussion is going on concepts of containers capacity using measuring jars and tea spoons  Critical thinking on count the numbrs of vehicles park your building and create a chart on it. Creative thinking on draw the various objects convert into data	-estimates and measures length/distances and capacities of containers using uniform non- standard units like a rod/pencil,cup/spoon/bucket etccompares objects as heavier/lighter than using simple balance.  -Students will be able to -Classifies objects into given categories and count the numbers
				III UNIT TEST  6. Measurement.  To enable the students to  - estimates and measures length/distances and capacities of containers using uniform non-standard units like a rod/pencil,cup/spoon/bucket etc.  compares objects as heavier/lighter than using simple balance.  7. Data Handling  To enable the students to  - learn to make list in the form of names and numbers.  -learn to draw pictograph learn to draw bar graphs to	Hands on learning on liters and milliliters.  Activity:-  Concept of container's capacity using Measuring Jars and Teaspoons  Demonstration on different pictures and sort out the pictures. Explanation on how to sort out data and how to write numbers.  Activity-	Skill will develop while discussion is going on concepts of containers capacity using measuring jars and tea spoons  Critical thinking on count the numbrs of vehicles park your building and create a chart on it. Creative thinking on draw the various objects convert into data	-estimates and measures length/distances and capacities of containers using uniform non-standard units like a rod/pencil,cup/spoon/bucket etccompares objects as heavier/lighter than using simple balance.  -Students will be able to -Classifies objects into given categories and count the numbers of objects in each category Organizes,represents,andinterpret s simple information( pictorially

SMART Goal:
Student will be able to use mathematical learning in day to day life and unfamiliar context/ situation about which they are not exposed earlier. To enhance the ability of the learner to convert a real life problem into a mathematical problem and the ability to interpret and evaluate mathematical results in the real life contexts by the end of the year though various activities, experiences, art integration and through day to day teaching.

## Vidya Pratishthan's Indapur English Medium School, Indapur Annual Plan 2022-23

Std-II

Subject - EV.S

S r . N o .	Mo nth s	W or ki n g D a y s	T. Peri od	Topic	Topic and Objectiv e	ART integrated	Experientio al learning	21 <sup>st</sup> Cen tury skills	Learning Outcom es
1	Apr	2 1		1. Our Body	-The students will be able to know about the sense organs The students will be able to understa nd about the internal organs The students will be able to know about the bones and muscles	Explanation n demonstra tion question and answers -Draw different body parts and colour it, help to the special child and people.	-Which body parts students are using for doing following activities. See-Hear-Smell-Taste-FeelLable the eyes,nose,e ar,head,han d and leg on the given picture.	-Critical thinking , Communication . Value:-Attention	Students learnt different types of body parts and its function. Students knows how to take care of your body.
2	Jun e	1 6	7	2.Our food.	-The students will be able to know the different food groups.	.Collect the pictures of various fruits vegetables from newspaper aur magazine and stick in book.	Art - prepare the lemon juice	- Critical thinking - - commu nication	Students learnt different types of food groups Students knows healthy

Jul y	1 6		7	3. Our clothe s.	students will be able to know what is a balance d diet.  The students will be able to know about raw and cooked food.  The students will be able to understa nd how do we get food.  Clothes we wear the students will be able to understa nd close and their types the students will be able to know what are clothes made up of the students will be able to know what are clothes made up of the students will be able to know about man made thrades.  -We	Art - to make different kinds of caps from craft paper Sports-play Indoor Game identify the different types of clothes	-Role play wear different types of uniforms.	-Critical thinking , - Communication , -Care for clothes.	- Students will understa nd that different clothes for different season Students will understa nd what are clothes made of and also some of us were uniform.
----------	-----	--	---	------------------	--	--	--	---	--

	у	6	house	need shelter the students will be able to know about what are houses made up of Underst and the types of housesKnow about the types of houses.	Art - to prepare a model of your favourite house. Sport- play Indoor Game	Indoor Game	thinking Commu nication Cleanlin ess.	Students will understa nd that what are houses made of types of houses and why we need shelter.
4	Jul y	2 6	5.Our countr y.	-The students will be able to identify the national flag of IndiaIdentify the national animal, national birds and the national flower of India.	-Draw the pictures of national animals, national birds, national flower.	-Students are singing national Anthem and national song.	-Critical thinking Communication Respect for the country.	- Students knows the national flag Students learnt national song.
5	Au g	2 3	6. Being health y.	-The students will be able to Apprecia te the importa nce of maintain ing good healthLearn some	Make a poster with all your favourite fruits and vegetables on it.	-Students are playing outdoor games for keeping themselves strong and healthyStudents are eating healthy foods for heathy.	- Person al hygiene Critical thinking Commu nication	Students learnt good habits that we must follow to keep our body clean.

				good habits that we must follow to keep our body clean.				
	S Au g	2 3	7. Our Enviro nment.	Students will be able to know about the weather they will understa nd the season and the different from weather learn about different types of season	Art – Draw what you see around you.	-Make a paper plane.Fly your plane with that of your classmates.	Environ mental Awaren ess. Critical thinking Communication	students knows the importa nce of treeThey take care of trees and that understa nd we save trees! grow more treesTrees are our friends lets us take care of them.
-	7 Sep	2 6	-Our Univer se.	.The students will be able to explain the characte ristics of the sun and the solar sysrem Students will be name the	-Art- Draw the Sun and Moon.	-Do you see the same things in the sky during the day and at night.	- Helpful nessCritical thinking Commu nication .	

					planets of the solar system in correct order				
8	Sep	2 6		- Having Fun	-The students will be able to learn about the safety rules that need to be followed on the road and garden also They know how one can be safe while swimming .	Sport- play the indoor and outdoor games . Art - make puppet show	-Students are playing different types of activity in their free time such as playing games,draw ing pictures, watching television etc.	mental Awaren ess. - Commu nication	-Student understa nds the importa nce of game and places like zoo puppet show ,GardenStudent knows about why they must take rest and relax in free time.
9	Oct obe r		6	Plant Life	The children will able to learn about trees and identify different type of trees they will underst and that importa nce of plants and the need to	Shrub climber creeper water plant and stick in	paper Spray paint all over with discarded to brush removal leaf to get	Critical thinking commu nication	Students will understa nd that importa nt of plants and the need to protect them

				protect them				
10	No ve mb er	7	The animal world	Student s will underst and how different domesti c animals help us in different ways. Also they will underst and that animals live in different places and their home have different names it's made by humans.	Animals face mask students will make animals face mask by using disposal paper plate.	Animal puzzle cut up the pictures into four parts and mix up the pieces children will join the correct part and Reform the picture	Critical thinking commu nication	Student will realise that animals are importa nt natural wealth and should be protecte d.
1 1	No v	7	Keepin g our surrou ndings clean	In for the ways to avoid or reduce pollution students will underst and the different forms of pollution .	Draw the picture of pollutions which are harming their environme nt.	Students will discuss various ways to keep their surrounding clean and they will contribute everyday to keep their surrounding clean.	Commu nication critical thinking	Children will learn the meaning of pollution . Students will learn about responsi bilities towards our environ ment
1 3	Dec	8	Seaso ns	The children will able to understa	Drama students will play the drama of	Student will discuss the different seasons in India and	Critical thinking commu nication	 Students will identify

						nd the meaning of seasons they will identify and name the Seasons experien ced in India	purchasing clothes in different seasons.	taste the children's comprehen sion through a pictorial quiz.		the water conditions in different seasons they will understand how our food clothing and even certain activities change according to the Seasons.
1 2	Dec em ber			7	Safety and first aid	children will be able to learn some safety rules that we must follow at home they will learn some safety rules that we must follow on the road and while playing	Students will draw the pictures the theme is be careful with.	Students will prepare a first aid box for their respective class	C ommun ication critical thinking	Students will learn some safety rules that we must follow in everywh ere they knows what the first aid the willist the things present in a first aid box.
	Jan uar y	2 6	24		Time (Enqui ry metho d demon stratio n drama tizatio n)	Students will learn more about time such as time is not same at all places	the clock out of the card sheets and ice cream sticks and	Activity students will not down the time or through the day for what thing how much time required in	Critical thinking commu nication informa tion literacy life skills	Students will understa nd time. They will measure time in a.m. and p.m. they know

	Feb rua ry	2 0	18		Directi on Places of worshi p	on the earth  Students will know about the direction s they will know about the map students will know about the different places of	Collect a few pictures of the four different places of worship mentioned in the chapter and paste them in your scrapbook	Project :make a map of showing way home to your school	C ommun ication critical thinking collabor ation information literacy life skills	
						worship				worship
1 3	Jan uar y			8			Term End Exam			

Smart goal: - by end of this academic year students enable to understand about their rights and responsibilities about surrounding and they will respect their country.

Mrs.Kharmate Nirmala Mrs.Ghogare Jyoti.

**PRINCIPAL** 

#### Vidya Pratishthan's Indapur English Medium School, Indapur. <u>Annual Pedagogical Plan of 2022-23</u>

Std - II-AB Tr. Nmae: - Deo

	1122		ı	1	I	T	T	TT: TVIIIde: Be
Sr.No	Months	Workin g Dyas	Teachi ng Periods	Торіс	Objectives	Art Integration	Experiential Learning	21 st Century Skills
1	April	21	6	Unit 1-Parts of Computer	To know and understand the main parts and other parts of computer.	Join Dots to draw computer picture	Students explaning the parts of computer & and uses of computer parts.	Communication skills. Personal expression
2	Jun	16	4	Unit 2- Computers are everywhere.	To know and understand the different places where computer is used and what is the work of computer at that places. To know and understand different computers	Make Chart of places where computer is used	Students explaning the role of computer at different place.	Critical thinking. problem solving

3	July	26	7	Unt-3 - Working With Computer	To know and understand about operating System of computer. And how it works on computer also how it allows user to prform task on the computer	Label the Operating systems	Students used operating system to perform task	Critical thinking. Personal expression
4	Augest	23	6	Unit -4 Introductin toWordPad	To understand about WordPad Program. What is the use of WordPad Program. How we can wiork on WordPad Program. Steps to start, how to type text, How To save document, How to close document	on any Subject like My Mother	Students creating word document	Research skills and practices Communication skil
5	Septme ber	26	7			Mid	Teram Exam	

6	October	15	4	Unit -5 WordPad Formatting	To know & understnd how we can edit WordPad document and how to change the text,font,colour, style ,size of the text which we typed in document. To know how we can make attractive document by douing changes in the WordPad document	Paragraph typing on any Freedom Leader	Students making attractive document by editnig. & Students will save docyment	Creativity personal expression
7	Novem ber	25	7	Unit 6- Painting with Tux Paint	To know & understand what is Tux Paint. To knowe and understand the how to start program, components of Tux Piant program window.	Colect animiton Pictures	Students draws the Animation shape of pet animal Dog	Personal expression. Creativity

8	Decem	21	6	Unit 7.MS	To know and	Collect Different	Students	Creativity.
	ber			Drawing with	understand	shapes	explaning the	Collaboration.
				shapes	different shapes in		different shapes	
					Paint program how			
					we draw on a			
					computer? To			
					know steps to start			
					paint program .			
9	January	26	7	Unit7.	To be bale to draw	Draw different	Students able to	Creativity.
	-			Drawing with	different pictures	shapes	draw pictures in	Communication
				shapes	with the use of		MS. Paint	skills• Research
					tools from		Program	skills and
					MS.Paint window.			practices
10	E-1	22						
10	Fubruar	25				ъ	0.0.15	
1.1	y N/L 1	7	2			Kev181	on & Oral Exam	
11	Mrach	7	2			II -	SEM EXAM	

Smart Goal: -By the end of this session, students will be able to work on computer & and able to work with WordPad & MS. F

Sub . Tr. Mr Deokate S.A

#### kate S. A

#### **Learning Outcomes**

Students know and understands Identify different parts of a computer like Keyaboard, Mouse, cpu, Monitor, Printer, Joystick, Spekares Students understand the uses of these parts

Students know and understands the the uses of computers
Identify the places where computers are used
Recognize different types of computers used for everyday work.

Students Identify what is an operating system.students able to do Turn on and off the computer. Differentiate between text-based and graphics-based operating systems

Students Open WordPad from the Start menu of the desktop.
Acquaint themselves with the interface of WordPad.
Create a text file in WordPad and save it.
Save, open the saved file, and close WordPad.

Students able to learn about formatting the text like Font size, font colour, font style, foant face.

Students able to use variuos tools of Tux Piant program. Students able to draw pictures with the help of tools

Students understands to start Paint Program & how to apply differents tools while drawing any ioibject on MS. Paint program. Students able to draw different shapes in MS. Paint program

Students draw different pictues by added different shapes and make attractive pictures.

Paint Program

PRINCIPAL

#### VidyaPratishthan's Indapur English Medium School, Indapur Annual Pedagogical Plan-2022-23

Std: II Sub: Art Education

,	)iu. 1	-					Sud: Art Education
	Months	Working Pds	Teaching Pds	Topic	Objectives	21 Century Skills Focused & Values	Learning Outcomes
	April	21		Arrangement of Shspes	find circles,squars,rectangles,and tringles in their envirnment	Logical thinking, critical thinking, Reasoning, Communication. Value:-Accuracy	Students Identify circles ,squars ,rectangles and tringles in their envirnment.
	7			Craft Actvity Boat:	to design a boat according to given specifications	Critical, logical thinking, Reasoning, Value:- Real life situation.	Students design a boat according to given specifications
	2 Jame	26		Three Dimensional obje	to draw a net of three different objects. Two of these objects will be able to be laid flat and one will not.	Collaboration , Critical thinking, Integrity. Value:- Pursue Excellence	Students draw a net of three different objects. Two of these objects will be able to be laid flat and one will not.
				Step by step drawing :-	to increase children's confidence to teach children to follow directions to increase directional and spatial vocabulary to introduce vocabulary about a new topic to have fun drawing	Productivity, Self directed, Collaboration. Value:- Real life situation.	increase children's confidence teach children to follow directions increase directional and spatial vocabulary introduce vocabulary about a new topic
	July	25		Craft Actvity Aeroplane	:familiar with the terms: thrust, lift, drag and weight, and explain how these terms relate to airplanes Describe some ways in which the thrust, lift, drag and weight can be altered and how this would impact the plane	Critical, logical thinking, Reasoning, Value:- Real life situation.	Studentsfamiliar with the terms: thrust, lift, drag and weight, and explain how these terms relate to airplanes Describe some ways in which the thrust, lift, drag and weight can be altered and how this would impact the plane
				Revision	Revision	Creativity, Imagination, Logical thinking. Value:- Accuracy	Students can revise the topic

4	Augus	25	Craft ActvityTree:	To create a tree model.then discuss what trees are used for. Students use various materials to make and decorate their own tree.	Critical, logical thinking, Reasoning, <b>Value:</b> - Real life situation.	Students create a tree model.then discuss what trees are used for. Students use various materials to make and decorate their own tree.					
5	September	23		Revision & Mid Term Exam							
6	October	24	Colours :-	to name the three primary colors explain how to make secondary colors	Collaboration, creativity, Imagination, Logical thinking. <b>Value:</b> - Accuracy	students name the three primary colors explains how to make secondary colors. explain how a rainbow is mad					
7	November	14	Techniques of colouring	to Knowledge and skills in the use of basic tools, techniques, and processes sufficient to work from concept to finished product, including knowledge of paints and surfaces.	Productivity, Self directed, Problem solving. <b>Value</b> :- Scientific attitude	Students Knowledge and skills in the use of basic tools, techniques, and processes sufficient to work from concept to finished product, including knowledge of paints and surfaces.					
8	December	25	Picture World	To join the dots of the given picture and colour it. Eg. Umbrella, Clown Hat, Water bottle etc.	Productivity, Self directed, Problem solving. <b>Value</b> :- Scientific attitude	Students explain it.					
9	January	24	Drawing Faces:	Helping the students to see and understand correct facial placemen	Accuracy, Creative thinking, Neatness. Value: Handling Reallife situations	Students explain and understand correct facial placemen					
	Jan		Craft Actvity: Origami C	To make chair with the help of craft paper	Critical, logical thinking, Reasoning, <b>Value:</b> - Real life situation.	Studentsmake chair with the help of craft paper.					
#	Feb	22	Revision	Revision	Creative thinking, Critical thinking, Neatness. <b>Value:</b> Accuracy	Students can revise the topic					
#	March			Term	End Exam						

Smart Goal :-Students should study the basic elements of how concentrate on drawing

Sub. Teacher Mr. Vavare Navnath Mr. Naykude Biru

# Vidya Pratishthan's Indapur English Medium School, Indapur (CBSE) <u>Annual Pedagogical Plan 2022-23</u>

Std:-II Sub-Physical Education

Sr.	Month	Working	Teaching	Topic	Objectives	Arts	Methodolog	<b>21</b> <sup>st</sup>	Learning
No.	WOITH	Days	Periods	Торіс	Objectives	Integrati	y,Experienti	Century	Outcomes
				Fitness,	Body	Art Int-	Practical-	Leadershi	It increases
				Health &	Postures,St	Collect	students	p and	the
				Diet,	anding,Ben	pictureS	perform	responsib	stamina
				Safty and	ding,Walkin	on	activity	ility	and
				Hygine	g,Walking,S	Healthy	given by		strength of
					itting on a	diet	teacher and		muscles.Im
					chair.		practice the		proves
					Personal		activity.Obs		Lifestyle.Co
					Cleanliness		ervation-		rrect
					and Good		teacher		students
1	April	21	5		Habits.		observe the		posture
							students		while doing
							performanc		exercise in
							e and		moving
							correct the		position.
							mistake.		

Sr.	Month	Working	Teaching	Tonio	Ohioativoo	Arts	Methodolog	<b>21</b> <sup>st</sup>	Learning
No.	iviontn	Days	Periods	Topic	Objectives	Integrati	y,Experienti	Century	Outcomes
				Cardio	Improve	Art Int-	Demonstrati	Responsi	This
				vascular	their cardio	Game	on of	bilty	exercises
				Enduranc	vascular	base on	different		increase
				e	endurance	running.	types of		the
							running		endurance
							,Ranning		and
							race,zig-zag		stamina of
							running,run		the
							ning in		body.Impro
							different		ve cardio-
							shape		vascular
							S,M,V,O		functioning
2	June	16	14				.Students		. Increases
							practice		endurance
							different		of leg and
							running		waist
							style under		muscle.
							the		Increases
							guidence of		agility.
							teacher.		Improves
									balancing
									capacity.
									Assists in
									increasing
									speed.

Sr.	20	Working	Teaching	<b>-</b>		Arts	Methodolog	<b>21</b> <sup>st</sup>	Learning
No.	Month	Days	Periods	Topic	Objectives	Integrati	y,Experienti		Outcomes
				Flexibility	To improve	Art Int-	Practical-	Collabora	Improve
					muscles	collect	students	tion	the
					Endurance	picture of	perform		students
					& flexibility	sports	activity		flexibility of
						person.	given by		the
							teacher and		trunk,waist
							practice the		,shoulder.
							activity,Obs		This
							ervation-		exercise
							teacher		strengthen
							observe the		s the
							students		muscles of
3	July	26	22				performanc		the arms
							e and		and the
							correct the		abdomen.T
							mistake.Rela		his
							y race,		improves
							Hanging ,		the
							wall push-		balancing
							ups, Raising		skills while
							the legs in		doing
							prone		different
							position		movement
									S.

Sr.	Month	Working	Teaching	Torsis	Ohioatius	Arts	Methodolog	<b>21</b> <sup>st</sup>	Learning
No.	wonth	Days	Periods	Topic	Objectives	Integrati	y,Experienti	Century	Outcomes
				Study of	Improve	Art int-	Practical-	Collabora	Students
				yoga	their	Make a	students	tion,	Performs
					Mental &	chart on	perform	communi	yogic
					Physical	Suryana	activity	cation.	astivities
					fitness	maskar	given by		for holistic
							teacher and		health
							practice the		become
							activity,Obs		aware
							ervation-		citizen and
							teacher		will be able
							observe the		to spread
							students		awareness
4	August	23	21				performanc		amongst
							e and		the people
							correct the		around
							mistakeRa		them.The
							bbit pose		body gets a
							(Shashankas		good
							ana) Eagel		overall
							pose		stretch,
							(Garudasana		improve
							)		the
									flexibility
									and mental
									stability.Inc
				Exam	ractical Exan	Demonst	Practical	Collabora	To know
	Conto					ration,	Exam	tion,	about
5	Septe	26	20			Practical		communi	thear
	mber							cation.	Physical
									fitness

Sr.	Month	Working	Teaching	Tonic	Ohiostivos	Arts	Methodolog	<b>21</b> <sup>st</sup>	Learning
No.	ivionth	Days	Periods	Topic	Objectives	Integrati	y,Experienti	Century	Outcomes
				Strength	To imporve	Art Int-	Practical-	Responsi	This
				/ power	their hand	game on	students	bilty	exercise
					and thai	medicine	practice all		greatly
					muscle	ball	exercises		improves
					strength	throw.	under the		the cardio-
					and power		teacher		vascular
							guidence.Pu		endurance
							sh and pull		of the
							game		body.Impro
							balance on		ve their
							alternet leg,		muscle
	Octobo						Zig-zag		strength
6	Octobe r	15	13				running,		and
	'						Running in		power.Stre
							the shape(		ngthens
							8)		the entire
									body
									including
									the arms
									and
									legs.improv
									e balancing skill.
									SKIII.
				co-	To improve	Art Int-	Practical-	Problem	This
				ordinatio	their co	Game on	students	solving	exercise
	r		n in	ordination	catching	perform		helps to	
	ordinar n in station y positio		stationar		and	activity		improve	
				у		throwing	given by		students
				position		ball ,ring.	teacher and		balancing
						Fun	practice the		skills &Co-
						games	activity.Thro		ordination
							wing &		in various
ordinatio n in stationar y position				catching ball		body			
171 1 25 1		23				and ring,		positions.I	
	per						Jumping		mpoves
							high on the		lung and
							spot, Ball		heart
							passing		functioning
							team game.		-
Ь	I		<u> </u>		<u> </u>	<u> </u>			

Sr.	0.0 +  -	Working	Teaching	T	Obia ationa	Arts	Methodolog	<b>21</b> <sup>st</sup>	Learning
No.	Month	Days	Periods	Topic	Objectives	Integrati	y,Experienti	Century	Outcomes
				Balance	To improve	Art Int-	Practical-	Leadershi	Improve
					their body	game on	students	p and	the skills of
					balancing	running	perform	responsib	controlling
					skill	collect,	activity	ility	the body.
						informati	given by		This
						on of	teacher and		exercise
						Dodge	practice the		boosts
						ball	activity.Dod		keen body
						game.	ge ball		awarness
							game,Balanc		about body
							ing the book		postures.h
	,						on head		elps to
8	Decem	21	18				while		improve
	ber						walking.		balancing
							Traditional		skill in
							game		various
							Langadi		body
							.Observatio		postions.
							n-teacher		
							observe the		
							students		
							performanc		
							e and		
							correct the		
							mistake.		

Sr.	Month	Working	Teaching	Topic	Ohiostivos	Arts	Methodolog	<b>21</b> <sup>st</sup>	Learning
No.	WOITH	Days	Periods	Topic	Objectives	Integrati	y,Experienti	Century	Outcomes
				Agility	To improve	Art Int-	Practical-	Collabora	Display
					their agility	Do set of	students	tion	sportmans
						exercise	perform		hip, group
						for	activity		leadership
						improve	given by		and ethic
						ment of	teacher and		with
						any one	practice the		special
						compone	activity.		reference
						nts of	Needle and		to team
						Health	thread		game.
						related	balancing on		Students
	·					physical	one leg, zig-		experince
9	Januar	26	23			fitness.	zag running,		happiness
	У						Running		and joy.
							along		
							various		
							shapes like		
							s,m,v,w.		
							Observation-		
							teacher		
							observe the		
							students		
							performanc		
							e and		
							correct the		
		23	21	Speed,Ex	To improve	Demonst	50m dash,	Collabora	To know
				am	speed	ration,	Shuttle run,	tion	about
					Practical	Practical	game	communi	thear
	Februa				exam.		practice,	cation.	Physical
10	ry						Exam		fitness.Mai
	' <sup>y</sup>								ntain
									physical
									fitness.

Smart Goal - Improve balancing skills & Co-ordination in various body positions.

Subject Teacher

PRINCIPAL

(Barde D M)

### Vidya Pratishthan's Indapur English Medium School, Indapur. (CBSE) Annual Pedagogical Plan - 2022 - 2023. Subject - Music

Std.:- II A/B

Subject Teacher:- Nikhil Kulkani.

	,							``
Sr.No	Month	Working Day	<b>Teaching Period</b>	Topic	Objectives	Art Integration / Experiential learning	21st Century	Learning outcome
1	April	21		Prayer Om Sahanavavtu	To Enlighten the Happiness	Singing Presentaion	Self- awareness & Empathy	Student are able to understand the meaning of prayer and they enjoyed it.
				happiness is.	To Develop a passion for Entertainme nt and music	Singing, Recitaion	Collaboration	Students can sing English song.
				Subha Savere	To Enlighten the Happiness	Group activity based learning	Self- awareness & Empathy	Students can singing the group prayer
				Father we thank thee	To Enlighten the Happiness	Singing, Recitaion	Self- awareness & Empathy	Students can singing English Prayer.
2	June	16		Jinku kiva Maru	To Develop a passion for Entertainme nt and music	Singing, Recitaion	Collaboration	Student can sing the Patriotic Song
				Ya Kundendu Tushar har Dhavala	To Enlighten the Happiness	Group activity based learning	Self- awareness & Empathy	Students can singing Saraswati Stavan
				Ham honge Kamyab	The Willpower was Strong.	Singing Presentaion	Self- awareness & Empathy	Inspiration was created in the Student

Sr.No	Month	Working Day	Teaching Period	Topic	Objectives	Art Integration / Experiential learning	21st Century	Learning outcome
				Origin of Indian Music, Genres of Indian Music	To Inform about different types of music.	Teaching with audio, video aids	Communicati on	Students learn the basic Theory of Indian Classical Music
3	July	26		Tumhi ho Mata	To Enlighten the Happiness	Group activity based learning	Self- awareness & Empathy	Students can singing the group prayer
				Benefits from music	Brain growth, Memory, Attention & Concentratio n etc.	Teaching with audio, video aids	Communicati on	Students understood the benefits of music.
				Saravatmaka Shivasundara	To Enlighten the Happiness	Group activity based learning	Self- awareness & Empathy	Students can singing the group prayer
				Khara to Akachi Dharma	To Enlighten the Happiness	Group activity based learning	Self- awareness & Empathy	Students can singing the group prayer
4	Aug.	23		Nanna Munna Rahi hu	It will awaken Patriotism.	Art- Int. Singing Presentaion	Collaboration	Student can sing the Patriotic Song
				National pledge of India	Helps to increase Patriotism.	Art Integration Group activity based learning	Collaboration	Creates a sense of national unity in Sutdent.
				Zenda Unchya Rahe Hamara	To be Proud of the Indian Flag.	Art Integration, Group activity based learning	Self- awareness & Empathy	Students can sing the patriotic group song.

Sr.No	Month	Working Day	Teaching Period	Topic	Objectives	Art Integration / Experiential learning	21st Century	Learning outcome
				Vande Mataram	Helps to increase Patriotism.	Art-Int Group activity based learning	Communicati on	Student can sing the Patriotic Song
5	Sep.	26				Mid-Term Ex	am	
6	Oct.	15		Types of Alankar	To Recognition Swar	Singing, Recitaion	Creative Thinking	Students are able to sing a Alankar
				Aaroh - Avaroh	To Understand the fluctuations between Tones.	Singing, Recitaion	Creative Thinking	Students are able to sing a Aaroh - Avaroh
				A gift to You	To Develop a passion for Entertainme nt and music	Singing Presentaion	Communicati on	Students can sing English song.
7	Nov.	25		Introduction of Instruments	Introducing and creating Interest in it	Playing Instruments	Collaboration	Student understood the information of that Instrument
				Introduction of Harmonium	Introducing and creating Interest in it	Playing Instruments	Collaboration	Student understood the information of that Instrument
				Introduction of Tabala	Introducing and creating Interest in it	Playing Instruments	Collaboration	Student understood the information of that Instrument

Sr.No	Month	Working Day	<b>Teaching Period</b>	Topic	Objectives	Art Integration / Experiential learning	21st Century	Learning outcome
8	Dec.	21		Dholak and Dholaki Introductions	Introducing and creating Interest in it	Playing Instruments	Collaboration	Student understood the information of that Instrument
				Deha Mandir Chitta Mandir	To Enlighten the Happiness	Singing Presentaion	Self- awareness & Empathy	Student can sing Devotional Songa
				Pasaydan	To Enlighten the Happiness	Group activity based learning	Self- awareness & Empathy	Student can sing Pasaydan.
9	Jan.	26		Western instrument	Introducing and creating Interest in it	Playing Instruments	Collaboration	Student understood the information of that Instrument
				Saxophone Information.	Introducing and creating Interest in it	Playing Instruments	Collaboration	Student understood the information of that Instrument
				Trumpet information.	Introducing and creating Interest in it	Playing Instruments	Collaboration	Student understood the information of that Instrument
10	Feb.	23		Keyboard Information.	Introducing and creating Interest in it	Playing Instruments	Collaboration	Student understood the information of that Instrument
				Violin information	Introducing and creating Interest in it	Playing Instruments	Collaboration	Student understood the information of that Instrument
11	March	7				Annual Exai	n	

|--|

Smart Goal :- Children will develop an interest in music and will be able to recognize different types of instruments.

Mr. Nikhil Kulkarni Music

**PRINCIPAL**